
Description

Story
Multi game by COM(serial or RS-232C)
Setup
Trouble shooting
Player control

Player control

Player be control by mouse only.

The action is following area...
The left button of mouse to dragging move.



Story

Your in a pyramid. You want to get many many treasures. But, Another man things same too. So, you battle now!

Let's search treasures speedy! I don't know where tresures at here... Good luck...

Multi game by COM

- 1. You have to set up serial port.
 Select [SETUP] in menu bar. Next, [Comport]
- 2.Connect to BBS
 Select [START] in menu bar. Next, [Start game by COM]
 Manual login is. Type strings(atdt###-### etc.) on terminal window.
- 3.Into chat room.

 Then you must into chat room on your BBS.
- 4.Let's start.

 If you complete into chat room, push [START] button on terminal window.
- If you wat to VIEW MODE, You can into view mode anytime.
 Select [START] in menu bar. Next, [View mode/Teleport].
 And you can return to BUTTLE MODE anytime.
 Select [START] in menu bar. Next, [Buttle mode].

When VIEW MODE, You can moveable view position only the floor.

 Whem multi game mode, maximum player is 10. (Include CPU enemy)

Player select

You can editting following...

-- Maximum string size --

Player name 15

Sex 7

Age 7

Comment 63

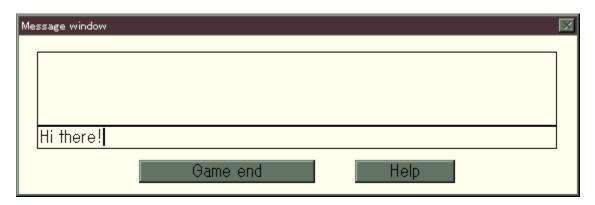
E-Mail address 63

^{*}Player name, Do not set to same name for another player.

Send message

You can send message to another player. <Only multi game mode>

Let's type message on 1 line edit box. Then push return key.



This message maximum is 31 bytes available.

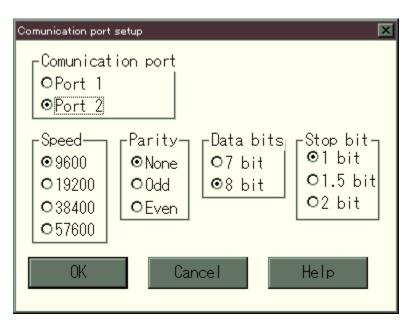
SetupSetup

<u>Player select</u>

<u>Comport</u>

Comport setup

1. If you want to setup by N81, Check radio button followings...



Trouble shooting

- Q1. Sound is sounds too late than player action.
- A1. Have sound card buffer? (chash)

for example.

If you have Gravis Ultrasound, It have record buffer & playback buffer. So record buffer change to small size. Like this...

